

STATE AND TERRITORY RETAIL CRIME STATISTICS

Each State and Territory Police report retail crime and shoplifting under different names and use different data variables, such as offences occurring yearly vs. monthly. This makes it is difficult to track retail crime trends on a national level. This document collates State and Territory Police crime statistics to chart shoplifting trends.

The National Retail Association will update this information as it becomes available.

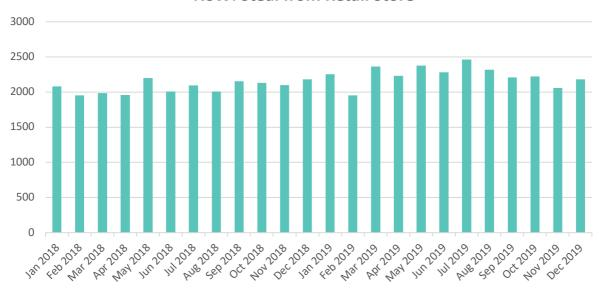




Source: https://policenews.act.gov.au/crime-statistics-and-data/crime-statistics

Update due 1 June 2020

NSW: Steal from Retail Store

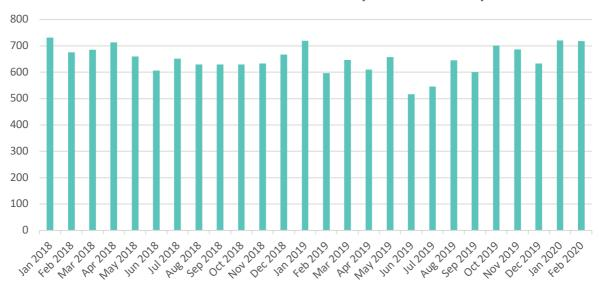


Source: https://www.bocsar.nsw.gov.au/Pages/bocsar_datasets/Datasets-.aspx

Update due 6 June 2020



NT: Theft and related offences (other than MV)



Source: http://www.pfes.nt.gov.au/police/community-safety/nt-crime-statistics/statistical-publications

Update due 19 June 2020

QLD: Shop Stealing

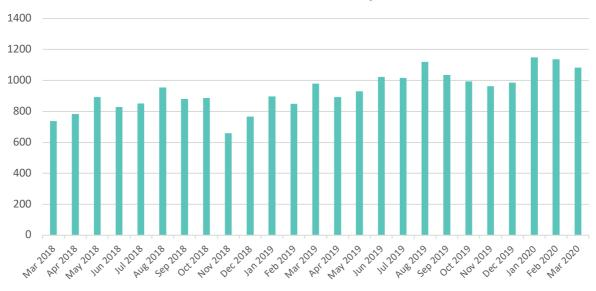


Source: https://mypolice.qld.gov.au/queensland-crime-statistics/

Update due 1 July 2020



SA: Theft from Shop



Source: https://www.police.sa.gov.au/about-us/crime-statistics-map

Update due 31 May 2020

TAS: Robbery at Retail Location (Armed and Unarmed)

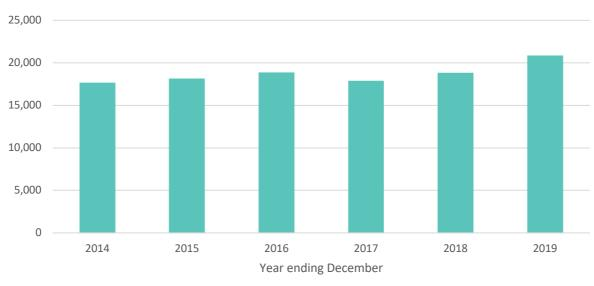


Source: https://www.police.tas.gov.au/about-us/corporate-documents/crime-statistics-supplement/

Update due 1 July 2020



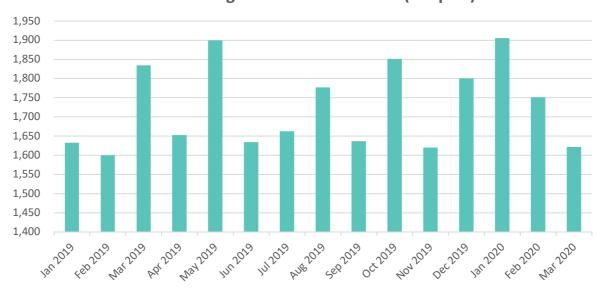
VIC: Steal from a Retail Store



Source: https://www.crimestatistics.vic.gov.au/crime-statisticslatest-crime-data/download-data

Update due 18 June 2020

WA: Stealing from Retail Premises (Shoplift)



Source: https://www.police.wa.gov.au/Crime/CrimeStatistics#/start

Update due 31 July 2020

Information current as of 8/5/20